#### Center for Latino Farmers

Farming as a Business Enterprise







**Rural Community Development Resources** 

24 S. 3<sup>rd</sup> Ave Yakima, WA 98902 Tel. (509)453-3157



#### Mission

Empower new & emerging socially disadvantaged farmers/ranchers to efficiently & effectively operate their farm business for long term sustainability.

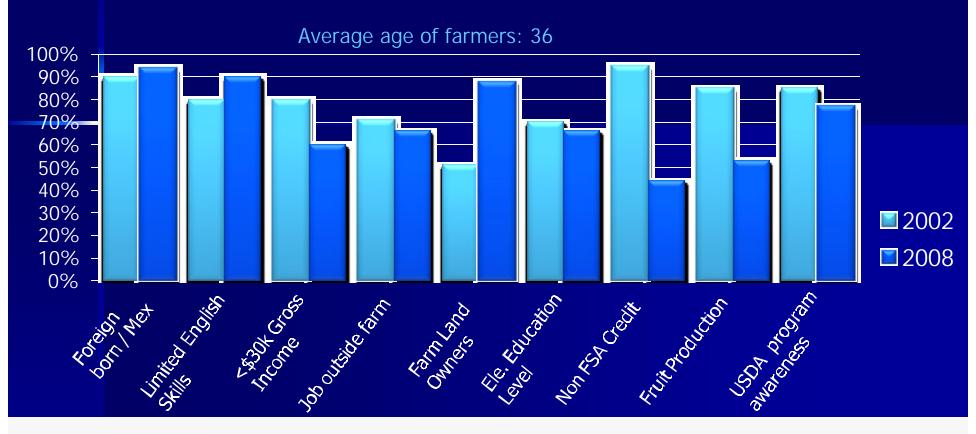
## Objectives

- Connect socially disadvantaged farmers/ranchers to USDA programs
- Conduct educational workshops about USDA programs
- Package FSA loans for farm purchases and operations
- Create awareness of risk management practices & crop insurance
- Provide hands on farm business development assistance to farmers/ranchers in group settings or one-on-one in Spanish & English
- Promote, create & support cooperative development

#### Service Area



#### Needs Assessments 2002 & 2008



#### **Educational Workshops**

- Marketing
  Water Rights
  Organic
  Farming
  - Crop Insurance Real Estate
  - t Management & Re-Certification omputer Skills Create spread sheets **A** Borrower Financial Training\*

#### **Partners**

- **USDA Agencies**
- <u>Universities/Colleges</u>
  - <u>Community Based</u> <u>Organizations</u>



## NASS 2007 Ag Census

Top 10 States with Spanish, Hispanic or Latino Operators

		orators -		
Rank	State	# of S/H/L Operators	Farms	% Nation Wide
1	Texas	28,921	22,797	35.07%
2	California	14,199	11,294	17.21%
3	New Mexico	v Mexico 8,904 6,861		10.79%
4	Florida	4,869	3,662	5.9%
5	Colorado	2,610	2,182	3.16%
6	Washington	2,604	2,115	3.15%
7	Oregon	1,330	1,182	1.61%
8	Arizona	1,293	1,293	1.56%
9	Oklahoma	1,218	1,104	1.47%
10	Michigan	937	794	1.13%
TOTALS:		66,885	53,284	81.05%

OTALS.	00,000	33
	to the effect of the first stands.	
VE		
	V	(1000)

Growth of S/H/L Operators WA 1997 – 2007						
Geographic Area	1997	2007	% Growth			
<b>Washington State</b>	625	2604	316%			
Adams Co.	20	34	<b>70</b> %			
Benton Co.	44	266	<b>504</b> %			
Chelan Co.	41	133	224			
Franklin Co.	0	82	Undefined			
Grant Co.	0	192	Undefined			
Okanogan Co.	0	168	Undefined			
Yakima Co.	179	840	369%			
Totals (Service Area)	<u> 284</u>	<u>1715</u>	<u>504%</u>			
% of WA State Total	45%	66%				



# Certified FSA Financial Borrower training class

- One of two community based organizations recognized as an FSA Designated Vendor for required borrower training.
- Provides guidance on issues of finances, risk management & the need to maintain records.
- Learn how to prepare a business plan, select the business structure, track income and expenses & plan for future year.

#### 101 Crop Insurance tools

- Instructional DVD
  - <u>Crop Insurance 101 En Español</u> (includes 3 actual farmer's experiences).
- Crop Insurance informative booklet
  - Farm Families at Risk (comic book-like, includes two fictional stories about small producers with and without

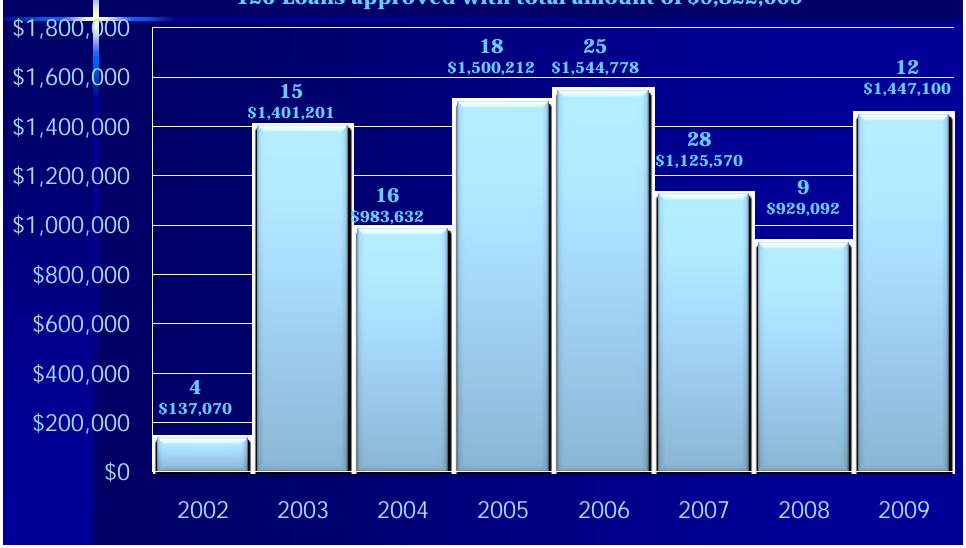
crop insurance coverage)

#### Cooperatives

- Incorporated three cooperatives in two areas
  - \*Manzaneros Mexicanos de Washington, (MMW) membership consists of 8 apple producers-Yakima County
  - \*United Growers, (UG) consists of 10 Latino apple, pear and cherry producers -Okanogan County (Canadian border)
  - \*RicOrganics consists of 10 vegetable growers-Yakima County

## FSA Loan Approval 2002-2009

126 Loans approved with total amount of \$9,822,005



#### **Future Goals**

- To increase the number of farm workers transitioning to farm owners
- To increase access to USDA programs for Latino farmers/ranchers
- To increase knowledge and access to technology for use of computers as a resource tool
- To increase risk management awareness with individual plans
- To increase skills in finances and marketing
- To increase the number of organic farming producers.
- To identify and increase funding opportunities for cooperative development


#### **Success Stories**



United Growers Coop (2008 Operating loan)



<u>Livestock rancher</u> (2008)



FSA Graduate (2009)



**Avoiding FSA Foreclosure** (2006)



Murray in DC (2008)



FSA Graduate (2008)